

# Detailed chemical composition of *tequesquite*, a pre-Hispanic and traditional mineral resource used in Mexico for culinary purposes

Composición química detallada del tequesquite, recurso mineral prehispánico y tradicional utilizado en México con fines culinarios

Dante Ivo Flores-Hernández\*, Fernando Martínez-Jerónimo\*\*

### ABSTRACT

Tequesquite is an alkaline mineral complex used in Mexico with culinary purposes since pre-Hispanic times. It is produced through evaporation and crystallization of remnant former Lake Texcoco brackish waters. Despite pre-Hispanic background use of this mineral complex, it was only until the first half of the XX century that analyses were performed to determine its gross chemical composition. However, more detailed information is unavailable in spite of recent technological advances in analytical procedures. In this study samples from different sources were obtained and analyzed to obtain more information about its chemical and elemental composition and to determine possible variations in their composition. Scanning electron microscopy with energy dispersive X-ray spectroscopy (SEM-EDXRA) and X-ray (XRD) diffraction were employed to determine composition of raw and depurated samples (in which clays and sands were removed through solubilization in deionized water). SiO<sub>2</sub>, NaCl, Na<sub>2</sub>CO<sub>3</sub>, and trona were identified in raw samples, whereas NaCl, trona, K<sub>2</sub>SO<sub>4</sub>, and KCl were detected in samples free of insoluble material. SEM images showed diverse crystal morphology types with different elemental composition, whereas XRD patterns revealed that tequesquite depicts the same diversity of chemical species despite different origin. Presence of toxic compounds was discarded, thus confirming its safe use for human consumption. This is the first report of detailed composition of an ancient mineral resource mainly used for culinary purposes that could be of potential use in other applications (e. gr. Spirulina cultivation).

#### RESUMEN

Recibido: 17 de septiembre de 2015 Aceptado: 9 de septiembre de 2016

#### Keywords:

*Tequesquite*; Lake Texcoco; salt; traditional mineral resources; athalassohaline.

Palabras clave: Tequesquite; Lago de Texcoco; sal; recursos minerales tradicionales; atalosalino

#### Cómo citar:

Flores-Hernández, D. I., & Martínez-Jerónimo, F. (2016). Detailed chemical composition of *te-quesquite*, a pre-Hispanic and traditional mineral resource used in Mexico for culinary purposes. *Acta Universitaria*, 26(5), 31-39. doi: 10.15174/ au.2016.987

El tequesquite es un complejo mineral alcalino usado en México desde tiempos prehispánicos para la preparación de alimentos. Se produce a través de la evaporación y cristalización de las aguas salobres y alcalinas del lecho del antiguo Lago de Texcoco. No obstante los antecedentes históricos de uso de este recurso mineral, no fue sino hasta la primera mitad del siglo XX cuando se realizaron análisis químicos para determinar su composición general. En la actualidad, su composición detallada es desconocida pese a que se dispone de recursos analíticos muy avanzados. En el presente estudio se obtuvieron y analizaron muestras de tequesquite en diferentes localidades, a fin de establecer su composición elemental, así como las posibles variaciones. Para esto, se usó microcopía electrónica de barrido con espectroscopia de rayos X de energía dispersiva (SEM-EDXRA, por sus siglas en inglés) y difracción de rayos X (XRD) para analizar muestras brutas y depuradas (en estas últimas se eliminaron arcillas y arena mediante solubilización en agua desionizada). En las muestras sin procesar se identificaron SiO,, NaCl, Na<sub>2</sub>CO<sub>3</sub> y trona, mientras que en las muestras libres de material insoluble se detectaron NaCl, trona, K<sub>2</sub>SO<sub>4</sub> y KCl. Las imágenes de SEM mostraron diferentes tipos de morfología cristalina con distinta composición elemental, mientras que los patrones XRD demuestran que el tequesquite tiene la misma composición química, independientemente de su origen. No se registraron metales tóxicos, confirmando su uso seguro para consumo humano. Este es el primer reporte de la composición detallada de un recurso mineral ancestral usado principalmente con propósitos culinarios, que podría potencialmente tener otras aplicaciones (como el cultivo de espirulina).

\* Instituto Politécnico Nacional, Escuela Nacional de Ciencias Biológicas, Laboratorio de Hidrobiología Experimental. Carpio y Plan de Ayala s/n, Col. Santo Tomás, Mexico City, Mexico. Phone and fax: (+52) 55 5729-6000, ext. 62424. E-mail: ferjeronimo@hotmail.com; fjeroni@ipn.mx ° Corresponding author.

### INTRODUCTION

In ancient Mesoamerican cultures (as in many other parts of the world), salt was a vital, essential mineral for human consumption, as well as for food preservation and fabrics dying (Williams, 2010). In Mexican pre-Hispanic societies, salt was produced mainly in saltworks located in coastal zones, but inland production was also important, as has been documented for Lake Cuitzeo and Lake Texcoco (Williams, 2010).

Saline and brackish lakes (athalassohaline) are characterized for their high content of sodium carbonate (or complexes of this salt), achieved by concentration through evaporative processes (Grant & Sorokin, 2011). Lakes of this origin can be found in USA, Mexico, Venezuela, Hungary, India, China, Ethiopia, and Chad, among other countries around the world (Grant & Sorokin, 2011).

In Mexico, the largest saline (athalassohaline) lake was Lake Texcoco, originally located in the Valley of Mexico, at 2240 m above sea level (Luna-Guido *et al.*, 2000). pH in this waterbody was high (>10), and different pre-Hispanic food resources thrive in these waters, being the most important the cyanobacteria Spirulina, which was harvested and consumed for the Aztecs. This lake was desiccated some centuries ago but the water table is very shallow and, at present, it is possible to observe natural water outcrops in some areas of its original basin, easily recognizable by its reddishbrown coloration.

In former Lake Texcoco basin, salinity of natural water outcrops can reach up to 80 g/L to 90 g/L in the dry season, so salt crusts covering extended areas can be observed (Alcocer & Williams, 1996). These crusts are called *tequesquite* (from nahuatl *tetl*: stone, and *quixquitl*: sprout, sprouting stone), a mineral complex that has been used in Mexico since pre-Columbian times to cook and flavor foods like corn, cactus pads (nopal), and beans. Nowadays it is still commercialized in some local and regional markets as little stones (Kennedy, 1998). Importance of *tequesquite* in other parts of ancient Mexico is mentioned by Williams (2010), in Lake Cuitzeo margins, where this mineral was also collected and commerce for human consume.

*Tequesquite* is an amorphous and solid material, crystallized or in powder form, that depicts varying colors ranging from white to dark-grey, depending on the degree of purity and clay content. It is classified in five categories with the following local denominations: *confitillo, cascarilla, espumillo, polvillo,* and dark *tequesquite*, depending on the collecting season and place of origin (Flores, 1918).

The only formal reports about tequesquite's chemical composition are from the first half of the twentieth century (Flores, 1918; Galván-Moreno, 1945; Navarro-Almanza, 1925), contained in the Mexican Geologic Institute Annals, and in undergraduate theses. Since then, no more detailed analytical studies have been performed and no publications are available about the detailed composition of this mineral complex, in spite of the current accessibility to more sophisticated information-retrieval systems. In that studies, it was determined that tequesquite is a mix containing 81% salts, being predominant sodium bicarbonate (45%) and sodium chloride (34%). Based on the aforementioned, the aim of the present study was to identify chemical and elemental composition of tequesquite and to determine the influence that clays and sandy insoluble material could have on its composition (as part of impurities accompanying it). In addition, we aimed at discarding possible presence of toxic elements that could harm human health through consumption of foods prepared with *tequesquite*.

#### MATERIAL AND METHODS

# Samples acquisition and preparation of control solution

The mineral complex, *tequesquite*, was acquired from local markets; all of them have the same origin: outcrops from water table of former Lake Texcoco collected in different hamlets in that area. Samples were identified as: A and B (with differences in the visual aspect, both obtained from two different suppliers from *La Merced* market in Mexico City), C (from Cocotitlan market in Estado de Mexico), and D (purchased in Chalco market, Estado de Mexico). These samples were stored in dry conditions and protected from light.

*Tequesquite* from Cocotitlan (C) was dissolved in deionized water until solution became salt saturated (salinity greater than 70 psu, measured with a salinity-conductivity meter YSI-30). This solution, abundant in clay-sandy sediments, was left to settle for about 12 h, afterward it was decanted and, finally, vacuum-filtered to obtain a clear, red-brownish colored, free of particles solution. This was denominated as the *"tequesquite* solution free of insoluble material" (TSFIM). Sample C was used to prepare TSFIM as it exhibits a medium quality (as will be confirmed later) that corresponds to the usual type of *tequesquite* found in most of local markets throughout the year.

In TSFIM pH was measured using a Thermo potentiometer (Orion 3 STAR).  $NO_3^-$  content was quantified with cadmium reduction method (method 8039), and  $PO_4^{3-}$  was determined with molybdovanadate method (method 8114), both on a HACH DR/2000 spectrophotometer.  $HCO_3^-$  and  $CO_3^{2-}$  concentrations were determined with a titration method using phenolphthalein and methyl orange as indicators. Na and K content were quantified by means of atomic spectroscopy (Variant Spectraa 220). Furthermore, a sample of TSFIM was evaporated to dryness at 95 °C. Crystallized salt obtained through this procedure was identified as "E", and analyzed as described below.

# Elemental composition and chemical compounds identification with X-ray diffraction

All *tequesquite* samples (including sample E) were pulverized on a mortar with a pestle and uniformly mixed. Afterward they were dehydrated at 90 °C for 24 h and stored in glass-lid vials for analytical determinations.

Elemental composition was determined by means of scanning electron microscopy (SEM) equipped with a FEI<sup>TM</sup> analytical system of X-ray dispersive energy (EDXRA) (model Quanta<sup>TM</sup> 3D FEG) in the *Centro de Nanociencias y Micro y Nanotecnologías* of the *Instituto Politécnico Nacional*. Micrographs were obtained for each sample. With this technique all elements with an atomic number greater than 5 can be detected.

Additionally, chemical compounds in each sample were identified by X-ray diffraction (XRD). Patterns were obtained employing a PANalytical XRD equipment (model X'PERT Pro MRD).

#### RESULTS

Table 1 shows chemical composition determined in sample E (crystalized form of the TSFIM). Sodium ion was the most abundant followed by potassium, carbonates, and bicarbonates, at similar concentration, and trace amounts of phosphates and nitrates were also determined. Remainder *tequesquite* content is represented mainly by insoluble particles (clays and sand) and moisture, but some other elements like sulfur and chlorine were also present (as seen afterward).

Alkaline pH (9.83) is due to presence of hydroxide ions, carbonates, and bicarbonates, conditions that prevailed in the brackish waters of former Texcoco Lake.




Figure 1 shows images obtained with SEM (1000x). Samples a, b, c, and D have a similar morphology, being remarkable the higher amount of lumpy agglomerates and some elongated rods, whereas morphology of sample E is notably different: lump agglomerates are found in a lower amount and a surface with less reliefs is observed. In higher magnifying micrographs, sharppointed crystals morphology can be seen (figure 1f).

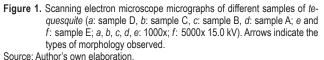
- 7			۱.	. 4	
	а	n	IE	e 1	

Chemical composition of <i>tequesquite</i> solution free of insoluble material (TSFIM),
obtained from sample E. Average values ± standard error limits.

Component	Total content (mg/g)
Sodium	$289.22 \pm 9.09$
Potassium	$99.84 \pm 1.84$
Carbonates (CO <sub>3</sub> <sup>2-</sup> )	$95.28 \pm 3.54$
Bicarbonates (HCO <sub>3</sub> -)	$91.80 \pm 2.30$
Nitrates (NO <sub>3</sub> <sup>-</sup> )	$1.60 \pm 0.10$
Phosphates (PO <sub>4</sub> <sup>3-</sup> )	$4.74 \pm 0.21$
pН	$9.83 \pm 0.15$

Source: Author's own elaboration.





Elemental composition of crystal morphology types previously described is included in table 2. Two elemental composition analyses on selected spots were conducted on lumpy agglomerate-type morphology because this was the most abundant morphology contributing to tequesquite's ultrastructure. In all cases, carbon, oxygen, sodium, magnesium, aluminum, silicon, sulfur, chlorine, and potassium were detected. On samples D, C, and B iron was detected in all morphology types. In lumpy agglomerate-type morphology of D and A samples a reduced phosphorus amount was detected. According to average values of elemental selected spots analysis, oxygen and carbon were predominant elements, except in D sample, where oxygen and sodium were the most abundant. The third more abundant element in samples A, B, and C was sodium. Elemental composition was a function of morphology type. Excluding A sample, all samples had a high amount of carbon and less silicon in rod-type morphology than in agglomerate morphology types.

Elemental analysis on selected spots of sample E is shown in table 3 indicating presence of carbon, oxygen, sodium, silicon, sulfur, chlorine, and potassium. As in raw tequesquite samples, elemental composition was also a function of morphology type. In agglomerate and crystal-type morphologies (the latter was a remarkable morphology for this sample), the most abundant element was oxygen, and carbon predominated in the rod morphology type. In this sample no magnesium, aluminum, phosphorus neither iron were detected, and silicon was only detected in rodtype morphology in a smaller proportion than in the rest of the samples. In addition, it can be observed that amounts of sodium and sulfur in this sample were considerably higher as compared to raw samples. This can be explained by the fact that these two elements are conjugated with other elements, forming water soluble compounds (chemical compounds that remain unaffected by the separation processes) that became concentrated in TSFIM preparation.

The high amount of sulfur here detected could be related with TSFIM color of solution, once non-soluble particles were discarded (red-brownish).

Sample E corresponds to a concentrated *teques-quite* solution that was subjected to separation and crystallization processes by which it became clayand sand-free (insoluble material), besides, due to these processes, no aluminum, magnesium, or iron were detected in this sample and only a very reduced amount of silicon. All these elements belong to the insoluble material (clay and sand). Diffraction patterns of *tequesquite* samples can be seen in figure 2. All raw samples have a very similar diffraction pattern, indicating that different sources of *tequesquite* samples have the same chemical "footprint", namely, no variation exists among their chemical compound diversity but in their relative abundance. This is closely related with clay and sand content, because a higher amount of these "impurities" reduce proportionally other chemical compounds.

As can be seen in figure 2, sample E's diffraction pattern differs from other samples due to removal of insoluble clay-sand, which allows getting a higher resolution of other chemical compounds.

From diffraction patterns it was possible to identify four chemical compounds in samples A, B, C, and D: NaCl, trona (sodium sesquicarbonate), SiO<sub>2</sub>, and Na<sub>2</sub>CO<sub>3</sub>. Contrariwise, in sample E, SiO<sub>2</sub> was not detected but two other chemical compounds different from trona and NaCl were distinguished: KCl and K<sub>2</sub>SO<sub>4</sub>. All identified compounds agree with elemental analysis previously described, with exception of hydrogen owing to reason explained under methodology.

Different micrographs of *tequesquite* samples are shown in figure 3 that correspond to rod-type crystal morphology. It can be seen that in sample E this structure has a higher resolution than in the rest of samples.

#### DISCUSSION

Traditional use of *tequesquite* in Mexico is mainly in food cooking, after its solubilization in water to eliminate clays, sand and other impurities that could negatively affect the quality of the processed food. According to information in tables 1 and 3, tequesquite's solution contributes with sodium and potassium ions, responsible of salt taste otherwise added as NaCl during cooking. Concentration of bicarbonate and carbonate and high pH value (related with NaOH and KOH content), act as softener of hard seeds and cactus and help to preserve a vivid green color in vegetables.

Presence of NaCl and  $Na_2CO_3$  in *tequesquite* samples agrees with incomplete composition reported previously (Garritz-Ruiz & Chamizo, 1989; Stoner, Millhauser, Rodríguez-Alegría, Overholtzer & Glascock, 2013) and explains (at least partially) the reason for its culinary use in Mexico. As is shown in tables 1 and 2, no toxic elements were detected that could question culinary use of this saline complex.



 Table 2.

 Elemental composition percentage (weight) of *tequesquite* raw samples (A, B, C and D). Percentages are shown for each kind of morphology and the average is for each element; limits are for the standard error values.

		Morphology			
		Agglomerate (bulk)	Agglomerate (powder-like)	Rod	Average
ample	Element	%	%	%	%
A	С	34.8	28.49	27.57	$30.29 \pm 2.27$
	О	38.41	39.68	40.25	$39.45 \pm 0.54$
	Na	20.13	26.03	26.52	$24.23 \pm 2.05$
	Mg	0.91	0.94	0.95	$0.93 \pm 0.01$
	Al	0.88	0.73	0.92	$0.84 \pm 0.06$
	Si	2.44	2.53	2.71	$2.56 \pm 0.08$
	Р	0.35	n/d	n/d	-
	S	0.62	0.18	0.16	$0.32 \pm 0.15$
	C1	0.9	1.28	0.76	$0.98 \pm 0.16$
	K	0.56	0.13	0.17	$0.29 \pm 0.14$
	С	23.87	22.85	30.36	$25.69 \pm 2.35$
	О	42.66	41.84	41.54	$42.01 \pm 0.33$
	Na	20.36	17.2	16.41	$17.99 \pm 1.21$
	Mg	1.32	1.3	1.33	$1.32 \pm 0.01$
	Al	3.87	5.75	3.96	$4.53 \pm 0.61$
	Si	5.24	8.6	5.13	$6.32 \pm 1.14$
	S	0.66	0.45	0.25	$0.45 \pm 0.12$
	C1	1.47	1.41	0.74	$1.21 \pm 0.23$
	К	0.48	0.44	0.2	$0.37 \pm 0.09$
	Fe	0.07	0.16	0.08	$0.10 \pm 0.03$
	С	28.97	22.55	48.97	$33.50 \pm 7.96$
	0	43.04	42.3	34.07	$39.80 \pm 2.87$
	Na	14.64	20.37	9.66	$14.89 \pm 3.09$
	Mg	1.66	1.2	0.46	$1.11 \pm 0.35$
	Al	4.02	4.14	3.6	$3.92 \pm 0.16$
	Si	6.29	5.95	2.22	$4.82 \pm 1.30$
	Р	n/d	0.23	n/d	-
	S	0.26	0.48	0.19	$0.31 \pm 0.09$
	C1	0.8	2.29	0.65	$1.25 \pm 0.52$
	К	0.26	0.41	0.13	$0.27 \pm 0.08$
	Fe	0.06	0.07	0.05	$0.06 \pm 0.01$
	С	14.34	20.19	29.66	$21.40 \pm 4.46$
	0	43.3	41.51	40.2	$41.67 \pm 0.90$
	Na	27.12	21.5	20.72	$23.11 \pm 2.02$
	Mg	1.29	1.44	0.89	$1.21 \pm 0.16$
D	Al	3.78	8.36	3.97	$5.37 \pm 1.50$
	Si	6.36	5.14	3.14	$4.88 \pm 0.94$
	S	0.42	0.32	0.17	$0.30 \pm 0.07$
	C1	2.91	1.19	0.99	$1.70 \pm 0.61$
	К	0.41	0.3	0.2	$0.30 \pm 0.06$
	Fe	0.08	0.06	0.06	$0.07 \pm 0.01$

n/d = Not detected elements. Source: Author's own elaboration.

# ACTA UNIVERSITARIA Multidisciplinary Scientific Journal

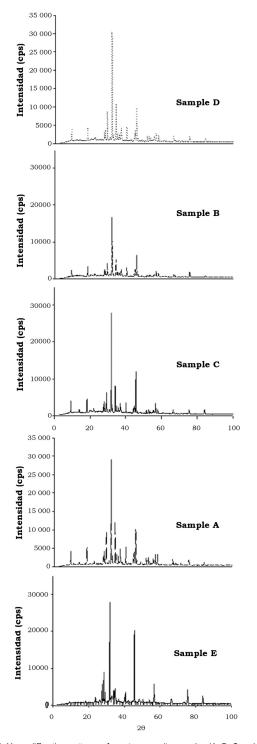


Figure 2. X-ray diffraction patterns of raw *tequesquite* samples (A, B, C and D) and sample E (obtained through solubilization in water, decantation, and crystallization of sample C, for removal of impurities and insoluble materials). Source: Author's own elaboration.

As shown in table 2 and figure 2, composition of tequesquite was similar in all analyzed samples. Nevertheless, quality of *tequesquite* is a function of the amount of clays and insoluble material content. Samples containing a higher amount of these compounds are of lower quality and price. Tequesquite purity can be easily detected by coloration of raw product: white color means a higher purity degree (in soluble salt content terms) and less amount of organic matter, clays, and other insoluble materials. Quality of studied samples here is as follows (based on sum of amounts of aluminum, silicon, iron, and magnesium): B (12.27%) < D (11.53%) < C (9.91%) < A (4.33%). This order is consistent with qualitative, visual aspect order, as A sample was the whitest, samples B and D had a brown coloration due to a high content of clays, and finally C sample had white stone fragments but most of them depicted also a brown coloration (image not shown).

 $SiO_2$  is the most abundant chemical compound that is found in sand (Armstrong-Altrin *et al.*, 2012; Brems *et al.*, 2012; Hasdemir, Tuğrul & Yilmaz, 2012) and in clays (Dondi, 1999; El-Mahllawy, Sharara, Hassaan & Abdel-Haleem, 2013; Galos, 2011), hence it was no detected in sample E (table 3). Solubilization of *tequesquite* eliminates all insoluble materials (clays and sand), and produces the purest mineral sample after crystallization of this solution. (table 3, figure 3e). It is important to point out that clay-sandy content variations of each *tequesquite* commercial sample depend on place and weather conditions during collection of this product (Flores, 1918).

Trona is a double-hydrated carbonate and bicarbonate salt that can be found in some places around the world (Gärtner & Witkamp, 2007) with chemical formula  $Na_2CO_3 \cdot NaHCO_3 \cdot 2H_2O$  from which  $Na_2CO_3$  can be obtained. Trona is formed by evaporation and concentration of high  $Na^+$  and  $HCO_3^-$  containing waters (Earman, Phillips & McPherson, 2005), conditions that are supposed to have prevailed in the former Texcoco Lake subsoil (Gärtner & Witkamp, 2007).

Trona SEM observations were carried out by Cho, Keener & Khang (2008) and they observed similar structures to rod-type morphology detected in the present study. Occurrence of trona (an innocuous mineral) in *tequesquite* is for the first time reported. However, it is necessary to determine quantity of this mineral in *tequesquite* because its abundance depended on sample quality, as shown in figure 3.



Table 3.

Elemental composition percentage (weight) of sample E. Percentages are shown for each kind of morphology and the average (± standard error limits) for each element.

		Morphology			
		Agglomerates	Crystals	Rods	Average
Sample	Element	%	%	%	%
E	С	11.85	9.6	44.34	$21.93 \pm 11.22$
	О	45.45	44.88	38.99	43.11 ± 2.06
	Na	37.11	39.07	15.06	$30.41 \pm 7.70$
	Si	n/d	n/d	0.44	-
	S	3.48	5.34	0.18	$3.00 \pm 1.51$
	C1	1.75	0.95	0.9	$1.20 \pm 0.28$
	K	0.36	0.16	0.09	$0.20 \pm 0.08$

#### n/d = Not detected

Source: Author's own elaboration.




Figure 3. Rod-type crystals of trona from different samples of *tequesquite* obtained by SEM (*a*: sample D at 2500x, *b*: sample C at 5000x, *c*: sample B at 2500x, *d*: sample A at 5000x, *e*: sample E at 2500x). Source: Author's own elaboration.

Other chemical compounds like  $Na_2SO_4$ ,  $P_2O_5$ , and CaO could also be present in samples in a low amount, as reported by Flores (1918), but were undetectable in the present study. Probably, because their presence is a function of place and time of collection as mentioned above.

The former Lake Texcoco, located at the bottom of the endorheic basin of the Valley of Mexico, supported important economic activities, such as collecting Spirulina (classified at present as *Arthrospira maxima*) and insects for human consumption (Parsons, 2010), but this alkaline and saline waters were also used for salt production, as has been documented by Apenes (1944), and addressed by Williams (1999).

Parsons (1990) investigated salt production in San Cristobal Nexquipayac, a rural community located in the northeastern shoreline of the former Lake Texcoco, concluding that this is an ancestral activity whose procedures could be essentially the same applied since A. D. 1200. This activity comprises the following steps: 1) collection of saline soils, encrusted with salts produced by solar evaporation of water-table outcrops; 2) soils are mixed in proper proportions to produce some of the four final products (white salt, black salt, yellow salt, or saltpeter); 3) mixed soils are compacted in clay-lined pits and freshwater is percolated to concentrate salts in a brine solution; 4) brine solution is boiled in large metal pans to crystalize the salts; 5) salt crystals are dried; and 6) salts are ready to be commercialized.

Salt obtained from Lake Texcoco's shorelines was destined to ordinary people, whereas urban Aztec elite consumed the fine, white salt obtained as tributes from Western provinces (Parsons, 1990). *Tequesquite* could be categorized as a coarse type of salt not used as table salt but for some foods cooking. Use of this mineral resource for meals preparation is ancestral, and has persisted up to present, although its detailed chemical composition remained unknown.



According to chemical composition determined herein, and due to alkaline conditions that solubilization of *tequesquite* produces in water, its use in maize "nixtamalization" process and in the procedure to "soften" other hard grains (fresh or dried) can be understood. These softened grains have been consumed traditionally as foods since pre-Hispanic times by both ancient and modern Mesoamerican cultures. Possible risks to human health by presence of toxic metals can be discarded, as our results confirm.

Finally, salinity and alkalinity of water solution of *tequesquite* enable its use in algal biotechnology, as basis for formulation of a medium for *Arthrospira maxima* cultivation. This cyanobacterium thrives in former Lake Texcoco and is cultured in synthetic high cost media to produce biomass used in industry and for human nutrition at present.

#### CONCLUSIONS

It was found that mineral complex known in Mexico as *tequesquite* has a high amount of aluminum, silicon, magnesium, and iron that are conjugated with other elements forming clays and insoluble sand, but which became undetectable after applied separation processes (solubilization-decantation-filtration-crystallization procedure). NaCl, trona, SiO<sub>2</sub>, and Na<sub>2</sub>CO<sub>3</sub> were identified in clay-sandy *tequesquite* samples and NaCl, trona, KCl, and K<sub>2</sub>SO<sub>4</sub> in insoluble material-free sample. SEM-XRADE allowed us to discard presence of toxic elements that could be of concern regarding its culinary use in Mexico. *Tequesquite* acquired from different sources has the same chemical compounds, differing only in clay and sand content that can be considered as impurities.

#### ACKNOWLEDGEMENTS

D. Flores-Hernández thanks the *Programa Institucio* nal para la Formación de Investigadores (PIFI) and the *Consejo Nacional de Ciencia y Tecnología* (Conacyt, 280270 fellow number) for their support to this research work; likewise, thanks are due to the *Centro de Nanociencias Micro y Nanotecnologías* for technical support. F. Martínez-Jerónimo is thankful for financial support provided by the *Sistema de Estímulo al Desempeño de los Investigadores* (EDI) and the *Comisión de Operación y Fomento de Actividades Académicas* (COFAA) of the *Instituto Politécnico Nacional*. We acknowledge editorial assistance of Ms. Ingrid Mascher.

#### REFERENCES

- Alcocer, J., & Williams, W. D. (1996). Historical and recent changes in Lake Texcoco, a saline lake in Mexico. *International Journal of Salt Lake Research*, 5(1), 45-61. doi: 10.1007/BF01996035
- Apenes, O. (1944). The primitive salt production of LakeTexcoco. *Ethnos*, 9(1), 25-40.
- Armstrong-Altrin, J. S., Lee, Y. I., Kasper-Zubillaga, J. J., Carranza-Edwards, A., García, D., Eby, G. N., Balaram, V., & Cruz-Ortiz, N. L. (2012). Geochemistry of beach sands along the western Gulf of Mexico, Mexico: implication for provenance. *Chemie der Erde-Geochemistry*, 72(4), 345-362. doi: 10.1016/j. chemer.2012.07.003
- Brems, D., Degryse, P., Hasendoncks, F., Gimeno, D., Silvestri, A., Vassilieva, E., Luypaers, S., & Honings, J. (2012). Western Mediterranean sand deposits as a raw material for Roman glass production. *Journal of Archaeological Science*, 39(9), 2897-2907. doi: 10.1016/j.jas.2012.03.009
- Cho, K. J., Keener, T. C., & Khang, S. J. (2008). A study on the conversion of trona to sodium bicarbonate. *Powder Technology*, 184(1), 58-63. doi: 10.1016/j. powtec.2007.08.005
- Dondi, M. (1999). Clay materials for ceramic tiles from the Sassuolo District (Northern Apennines, Italy). Geology, composition and technological properties. *Applied Clay Science*, 15(3), 337-366. doi: 10.1016/S0169-1317(99)00027-7
- Earman, S., Phillips, F. M., & McPherson, B. J. (2005). The role of "excess" CO<sub>2</sub> in the formation of trona deposits. *Applied Geochemistry*, 20(12), 2217-2232. doi: 10.1016/j.apgeochem.2005.08.007
- El-Mahllawy, M. S., Sharara, A. M., Hassaan, M. M. & Abdel-Haleem, A. M. (2013). The composition and activation aspects of El-Fayoum clays for using as a drilling fluid. *Egyptian Journal of Petroleum*, 22(3), 395-404. doi: 10.1016/j. ejpe.2013.10.009
- Flores, T. (1918). El tequesquite del Lago de Texcoco. Anales del Instituto Geológico de México.
- Galos, K. (2011). Composition and ceramic properties of ball clays for porcelain stoneware tiles manufacture in Poland. *Applied Clay Science*, 51(1), 74-85. doi: 10.1016/j.clay.2010.11.004
- Galván-Moreno, J. (1945). Cristalización fraccionada por evaporación solar de las aguas del lago de Texcoco (Bachelor's Dissertation). México: Universidad Nacional Autónoma de México.
- Garritz-Ruiz, A., & Chamizo, J. A. (1989). Del tequesquite al ADN. Algunas facetas de la química en México. México: Fondo de Cultura Económica / SEP / Conacyt (Colección La ciencia desde México, 72).
- Gärtner, R. S., & Witkamp, G. J. (2007). Mixed solvent reactive recrystallization of trona (sodium sesqui-carbonate) into soda (sodium carbonate anhydrate). *Hydrometallurgy*, 88(1), 75-91. doi: 10.1016/j.hydromet.2007.03.006
- Grant, W. D., & Sorokin, D. Y. (2011). Distribution and diversity of soda lake alkaliphiles. In K. Horikoshi (Ed.), *Extremophiles Handbook* (pp. 27-54). Tokyo: Springer.

**38** Vol. 26 No. 5 Septiembre-Octubre 2016

Detailed chemical composition of *tequesquite*, a pre-Hispanic and traditional mineral resource used in Mexico for culinary purposes | Dante Ivo Flores-Hernández, Fernando Martínez-Jerónimo | pp. 31-39



- Hasdemir, S., Tuğrul, A. & Yilmaz, M. (2012). Evaluation of alkali reactivity of natural sands. *Construction and Building Materials*, 29(1), 378-385. doi: 10.1016/j.conbuildmat.2011.10.029
- Kennedy, D. (1998). *My Mexico: A culinary odyssey with more than 300 recipes*. New York, USA: Clarkson Potter/Publishers.
- Luna-Guido, M. L., Beltrán-Hernández, R. I., Solis-Ceballos, N. A., Hernández-Chávez, N., Mercado-García, F., Catt, J. A., Olalde-Portugal, V., & Dendooven, L. (2000). Chemical and biological characteristics of alkaline saline soils from the former Lake Texcoco as affected by artificial drainage. *Biology and Fertility* of Soils, 32(2), 102-108. doi: 10.1007/s003740000223
- Navarro-Almanza, C. (1925). Explotación industrial del tequesquite del Lago de Texcoco para extraer el carbonato y el cloruro de sodio (Thesis dissertation). Universidad Nacional Autónoma de México: México.
- Parsons, J. R. (1990). Traditional saltmaking at Nexquipayac, Mexico. *The Digest*, 10(1), 7-8.

- Parsons, J. R. (2010). The pastoral niche in pre-Hispanic Mesoamerica. In J. E. Staller & M. D. Carrasco (Eds.), *Pre-Columbian foodways: interdisciplinary* approaches to food, culture, and markets in ancient Mesoamerica (pp. 109-136). New York: Springer. doi: 10.1007/978-1-4419-0471-3
- Stoner, W. D., Millhauser, J. K., Rodríguez-Alegría, E., Overholtzer, L., & Glascock, M. D. (2013). Taken with a grain of salt: experimentation and the chemistry of archaeological ceramics from Xaltocan, Mexico. *Journal of Archaeological Method and Theory*, 21(4), 862-898. doi: 10.1007/s10816-013-9179-2
- Williams, E. (1999). The ethnoarchaeology of salt production at Lake Cuitzeo, Michoacán, Mexico. Latin American Antiquity, 10(4), 400-414.
- Williams. E. (2010). Salt production and trade in Ancient Mesoamerica. In: J. E., Staller, & M. D., Carrasco (Eds.), *Pre-Columbian foodways: Interdisciplinary* approaches to food, culture, and markets in ancient Mesoamerica (pp. 175-190). New York: Springer. doi: 10.1007/978-1-4419-0471-3